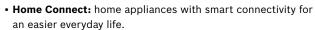


Serie | 6, Fully-integrated dishwasher, SMD6EDX57G





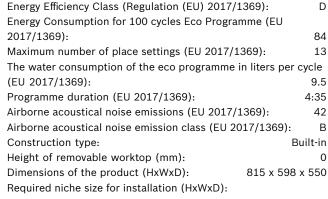


Better drying results and comfortable loading for all your difficult to place items

with the Extra Space 3rd Basket.

- EfficientDry: improved drying performance by automatic door opening.
- Extra Space 3rd basket: additional top rack providing more loading space for small kitchen items.
- Extra Clean Zone: extra thorough cleaning for heavily soiled items in the upper basket.
- TimeLight: program status and remaining time clearly displayed on floor in high resolution.

Technical Data



815-875 x 600 x 550 Depth with open door 90 degree (mm): 1150 Yes - all from front Adjustable feet: Maximum adjustability feet (mm): Adjustable plinth: both horizontal and vertical Net weight (kg): 43.830 Gross weight (kg): 46.0 Connection rating (W): 2400 Current (A): 10 Voltage (V): 220-240 Frequency (Hz): 50; 60 175 Length of electrical supply cord (cm): GB plug Plug type: Length inlet hose (cm): 165 Length outlet hose (cm): 190 EAN code: 4242005270293 Full-integrated Installation type:









Optional accessories

SGZ1010: inlet and outlet hose extention

SMZ5003: Retractable hinge f. high corpus dimens. SMZ5005 : Compensating + fixing kit, stainl. steel SMZ5035 : Decor conversion kit, stainless steel

SMZ5300: GlassSecure Tray



Serie | 6, Fully-integrated dishwasher, 60 cm SMD6EDX57G

Better drying results and comfortable loading for all your difficult to place items with the Extra Space 3rd Basket.

New for 2021

Performance

- Energy Efficiency Class¹: D
- Energy² / Water³: 84 kWh / 9.5 litres
- Capacity: 13 place settings
- Programme duration⁴: 4:35 (h:min)
- Noise level: 42 dB(A) re 1 pW
- Noise Efficiency Class: B
- Noise level (silence programme): 39 dB(A) re 1 pW

Programmes / functions

- 8 programmes: Eco 50 °C, Auto 45-65 °C, Intensive 70 °C, Express 65°, Express 45 °C, Glass 40 °C, Silence 50 °C, Favourite
- Default favourite programme: Pre-Rinse
- 4 special options: Remote Start, EfficientDry, Intensive Zone, SpeedPerfect+
- Machine Care
- Silence on Demand (via app)

Flexible design elements

- Max Flex baskets Basket system with red coloured touchpoints
- Extra Space 3rd Basket
- 2 stage Rackmatic height-adjustable top basket
- Smooth running wheels on upper basket
- Low friction wheels on bottom basket
- Anti-slip protection strips in upper basket
- Rack Stopper to prevent derailing of bottom basket
- 2 foldable plate racks in top basket
- 6 foldable plate racks in bottom basket
- Removable knife shelf in 3rd basket
- Moveable cutlery basket in lower rack
- Upper rack cup shelf
- Lower rack cup shelf

Innovations and technology

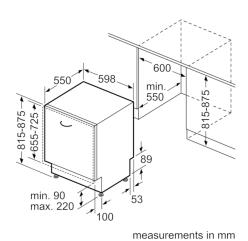
- Home Connect ready on WLAN
- Extra Clean Zone
- EfficientDry and Heat Exchanger
- DosageAssist detergent dispenser
- EcoSilence BLDC drive
- Automatic detergent detection
- AquaMix Glass protection system
- Aqua and loading sensor

Design features

- Touch Control (metallic)
- Push button top edge controls
- TimeLight Light projection on the floor
- DoorOpen Assist perfectly designed for kitchens without handles
- Acoustic end of cycle indicator, Time remaining indicator (min), water inlet indicator
- Time delay (3, 6 or 24 hours)
- ChildLock double push to open
- AquaStop: Bosch warranty in case of water damage for the lifetime of the appliance. Please find warranty terms under https://www.bosch-home.co.uk/customer-service/careprotection-and-parts/additional-warranties
- Self-cleaning filter system with 3 piece corrugated filter
- Large item spray head, steam protection plate
- Stainless steel interior
- Dimensions (HxWxD): 81.5 x 59.8 x 55cm
- ¹ Scale of Energy Efficiency Classes from A to G
- ² Energy consumption in kWh per 100 cycles (in programme Eco 50 °C)
- ³ Water consumption in litres per cycle (in programme Eco 50 °C)
- ⁴ Duration of programme Eco 50 °C



Serie | 6, Fully-integrated dishwasher, 60 cm SMD6EDX57G



3/3