

# Howdens Professional **Fast Fit V Groove** Laminate Flooring

Simple and quick installation with no glue required\*







& impact resistant

Flooring can be taken up again





\*see stage 12 of installation

\*\*Only suitable when used with Howdens ClicSeal product

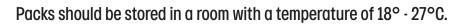
## Important Information



Do not open packs until you are ready to install the flooring

Flooring must be stored in the room of installation for at least 48hrs before fitting








The fitting method for this flooring is unique and laying instructions must be followed on the reverse of this carton



1285mm x 192mm x 8mm 9 Panels Per Pack Coverage 2.22m<sup>2</sup> Pack Weight: 15kgs



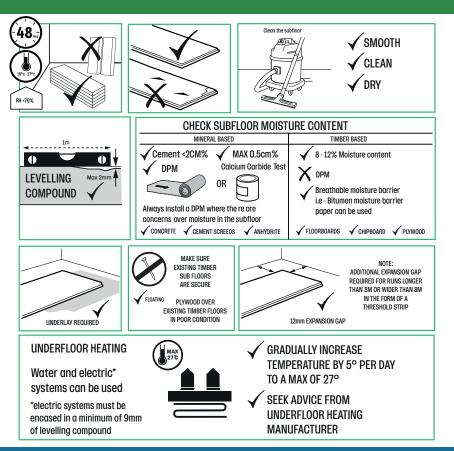




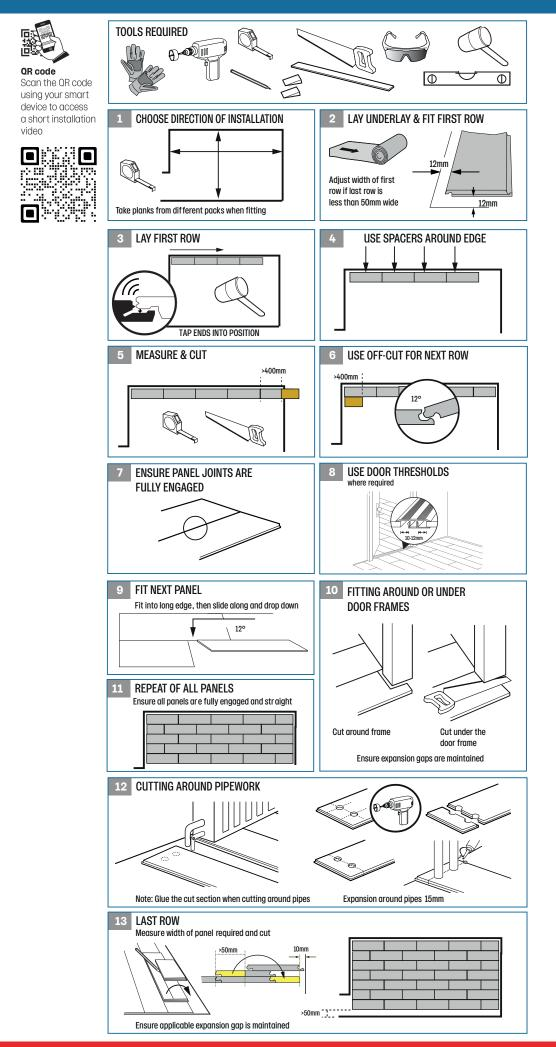
## **IMPORTANT LAMINATE FLOORING FITTING NOTICE**

- Subfloor must be flat, smooth, clean and permanently dry
- Check the moisture content of subfloor and apply suitable moisture barrier
- Use spacers to create the required expansion gap (minimum 10mm) around the edge of the room and all fixed objects including door frames, radiator pipes & cabinet legs
- Mix/shuffle panels from different packs when laying the floor
- Short joints should be a minimum of 400mm apart from the short-end joint on the previous row
- Engage short ends by tapping sharply with rubber mallet
- Do not install kitchen cabinets on top of the floor

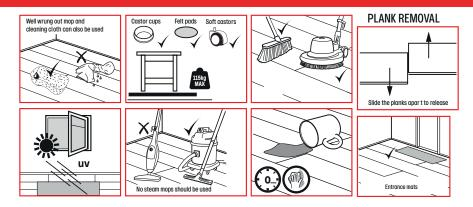
#### **Pre-installation**



### Installation



#### **Care & Maintenance**



973 352919